By the Numbers

As of March 15, 2024

The Long-Term Care (LTC) Data Cooperative is a provider-led collaboration by 2,900+ skilled nursing facilities to create the nation's largest collection of electronic health record data, with the goals of informing health care providers, empowering researchers, strengthening public health surveillance, offering a launchpad for clinical trials, and improving residents' health outcomes.

Available Data at a Glance

Electronic Medical Record (EMR) Vendors

> Long-Term Care Organizations

1,220+ Skilled Nursing Facilities

61



More than 1.1M unique residents



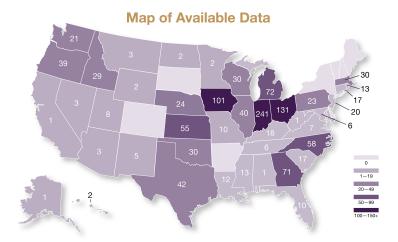
More than 72,000 residents with 3+ years of data



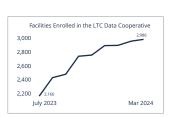
More than 160,000 providers and staff



More than 28.6 million detailed assessments



This map represents the geographic distribution of the 1,220 skilled nursing facilities with data ready for researcher use in the LTC Data Cooperative. As of March 15, 2024, there is an estimated total of 2,986 skilled nursing facilities enrolled to participate in the LTC Data Cooperative that will eventually have data ready for researcher use.

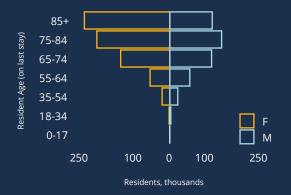




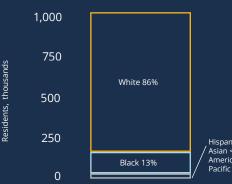
The Long-Term Care (LTC) Data Cooperative is sponsored by the National Institute on Aging (NIA) through a supplemental grant (U54AG063546-56) to the NIA Imbedded Pragmatic Alzheimer's Disease and AD-Related Dementias Clinical Trials Collaboratory (NIA IMPACT Collaboratory). The content is solely the responsibility of the authors and does not necessarily represent the official views of the National Institutes of Health nor the investigators of the IMPACT Collaboratory or the LTC Data Cooperative.

Resident Demographics

Age and Sex



Race and Ethnicity



Hispanic or Latino 1% / Asian <1% American Indian <1% Pacific Islander <1%

Percentages are of residents who identified a race or ethnicity, derived from EMR-provided patient demographics.

Duration of Stay



Residents are considered long-stay after 100 consecutive days in a facility.

www.ltcdatacooperative.org

Clinical Data

Lab Results



Lab Result Records >147 million



Examples of Lab Results

Blood Glucose CBC TB Tests PT/INR COVID-19 Tests CMP HbA1c

Vital Signs



Vital Signs Observations >1.1 billion



Types of Vital Signs

Blood pressure Oxygen saturation Temperature Pain scale Pulse rate Respiration rate

Medications



Medication Orders >50 million



Medication Adminstrations >1.6 billion

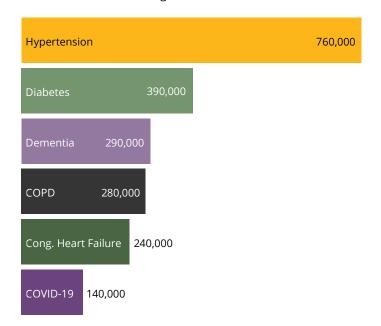
Medications Include

Prescriptions Over-the-counter PRNs (as needed)



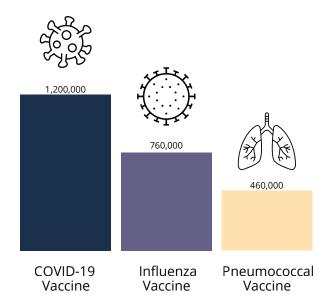
Selected Conditions

Residents with Diagnosed or Assessed Conditions



Vaccinations

Top Vaccination Records, including Administrations, Histories, and Declinations



All metrics were calculated from EMR-sourced data available as of March 15, 2024. No guarantees of the accuracy or timeliness of these metrics are made or implied. No guarantees of availability or quality of EMR-sourced data are made or implied. These data do not constitute a legal medical record and no medical or individual care decisions should be made based on LTC Data Cooperative data without consultation with source EMRs by a qualified clinician. The Long-Term Care (LTC) Data Cooperative is sponsored by the National Institute on Aging (NIA) through a supplemental grant (U54AG063546-56) to the NIA Imbedded Pragmatic Alzheimer's Disease and AD-Related Dementias Clinical Trials Collaboratory (NIA IMPACT Collaboratory). The content is solely the responsibility of the authors and does not necessarily represent the official views of the National Institutes of Health nor the investigators of the IMPACT Collaboratory or the LTC Data Cooperative.